





USA Retail Price List And Order Form 2020

Billing Informati	on:	Ship To Information:							
Date:		Name:							
PO Number:		Address:							
Branch:									
Mark for:		City:							
Dealer Contact:		State:							
Email Address:			Zip Code:						
Phone:			Phone:						
Fax:									
	Quote		Order						







Configurations for representation only

	Crib Size	Twin Size Bed
Approximate Age Range	0-4 Years	0 - 18+ years
Maximum User Weight	176 Lbs	243 Lbs
Lying surface width	22"	35"
Lying surface length	47"	75"
Lying surface height	6.7"	6.7"
Number of double sections	2	2
Number of single sections	8	16

Suggested HCPCS Code - E1399*

*It is the responsibility of the CRT provider to determine the HCPCS code most appropriate for each circumstance. The HCPCS codes for reference only and are not to be deemed as legal advice. Actual coding and coverage varies by funding entities and the use of HCPCS does not guarantee coverage or payment.

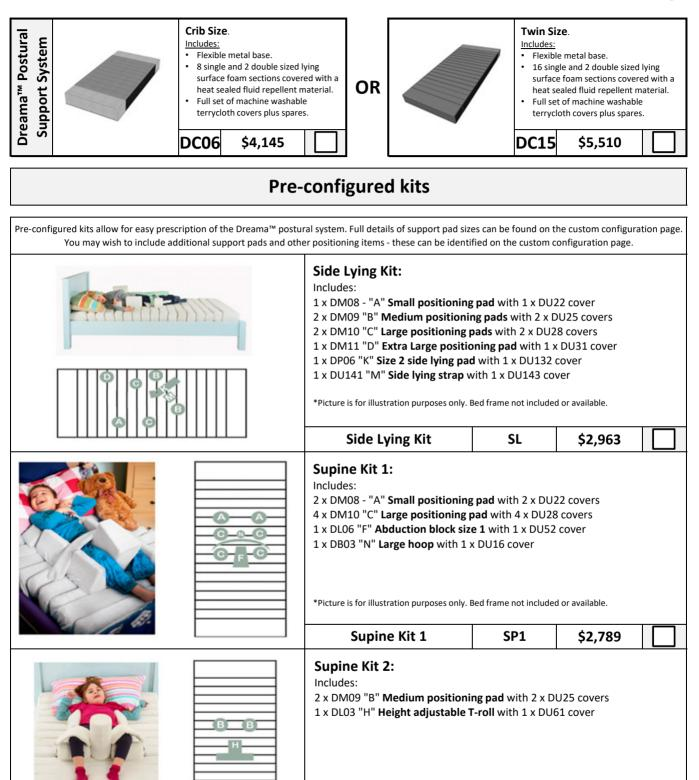
Email: sales@adaptiveimports.comPhone: (877) 767-9462Visit: adaptiveimports.comFax: (877) 394-3465





USA Retail Price List And Order Form 2020

Page 2 of 5



*Picture is for illustration purposes only. Bed frame not included or available.

SP2

Supine Kit 2

Email: sales@adaptiveimports.com **Phone:** (877) 767-9462 **Visit:** adaptiveimports.com **Fax:** (877) 394-3465

\$1,631



USA Retail Price List And Order Form 2020



Page 3 of 5

Custom configuration

ing			Slim "fixed" position support pad that is best used in the			Padded O	ptional		KEY		Trunk	Pelvis	Knees /Legs	Slim Positioning Pad	
Slim Positioning	osition Pad		axilla area to support the trunk		terrycloth cover		terrycloth	cover	Intended use Possible to		Supine Lying	•	0		0
Po	Ä		DM	36 DU96		DU!	\$185		use dependent on needs and child size - Not		Trunk	Pelvis	Knees /Legs	osit	
lim		"E"	\$380			\$64							. 0	lim F	
<u> </u>		6 1/4" (L) 4 1/4" (W)	QTY		QTY		QTY L		recom	mended	Side Lying	-	-	•	S
Small Positioning			Small positioning pad. Support head		Standard Optional		Memory foam pad. Use in addition with DM08 to provide a		Terrycloth cover when using DM08 +		Supine Lying	Trunk	Pelvis	Knees /Legs	Small Positioning Pad
sitio	Pad	ľ	rota increme		terrycloth cover		more padded contact surface.		DP01		Supin	•	•	0	ionin
l Po	Pa		DM	08	DU	22	DP)1	Dl	J70	ing	Trunk	Pelvis	Knees /Legs	Posit
nal		"A"	\$238		\$58		\$156		\$58		Side Lying				lall
S		4" (L) 3 1/4" (W) 3 3/4" (H)	QTY		QTY	QTY U			QTY		Si	0	0	•	Sn
	Pad	Medium positioning pad. Support head		Standard Optional		Memory foam pad. Use in addition with DM09 to provide a		Terrycloth cover when using DM09 +		Supine Lying	Trunk	Pelvis	Knees /Legs	ning	
Medium		J	rotates incrementally.		terrycloth cover		more padded contact surface.		DP02		Supin	0	•	•	Medium Positioning Pad
Mec	tior		DM	09	DU25		DP02		DU73		ing	Trunk	Pelvis	Knees /Legs	m. P.
	osi	"B"	\$272		\$58		\$159		\$59		Side Lying			7-585	lediu
	Д	4" (L) 3 1/4" (W) 5 1/2" (H)	QTY		QTY		QTY		QTY		Sic	•	•	0	Σ
ning			Large positioning pad. Support head		thead Standard Optional terrycloth cover		Memory foam pad. Use in addition with DM10 to provide a more padded contact surface.		Terrycloth cover when using DM10 + DP03		Supine Lying	Trunk	Pelvis	Knees /Legs	Positioning Pad
ge Positioning	Pad	roincren		tes entally.							Supin	0	•	•	
Po é	P		DM	10	DU	28	DP()3	Dl	J76	Lying	Trunk	Pelvis	Knees /Legs	Posit
		"C"	\$288 \$65		\$174 \$70			76	Side Ly			7	a		
Lar		8" (L) 3 1/2" (W) 6 1/2" (H)	QTY		QTY		QTY		QTY		Si	•	•	•	Larg
	Pad		positioni	Extra Large positioning pad. Support head Standard Optional		Memory foam pad. Use in addition with DM11 to provide a more padded contact surface.		Terrycloth cover when using DM11 + DP04		Supine Lying	Trunk	Pelvis	Knees /Legs	X-Large Positioning Pad	
X-Large			rotates incrementally.		terrycloth cover					Supin	-	0	•		
X-L	itior	Ĵ.		DM11 DU31			DPO			J94	ying	Trunk	Pelvis	Knees /Legs	ge Posi Pad
	Pos	"D" 8" (L) 3 1/2" (W) 10	\$33	33	\$7	6	\$17	'9 —		86	Side Lying	•		•	K-Lar
		1/2" (H)	QTY		QTY		QTY L		QTY		σ,	1	•	_	

Email: sales@adaptiveimports.com **Visit:** adaptiveimports.com

Phone: (877) 767-9462 **Fax:** (877) 394-3465



JENX®

USA Retail Price List And Order Form 2020

Page 4 of 5

				Cust	om	Co	nf	iguration				
Abduction Slock Size 1		Creates an abducted lying posture and prevents the legs from windsweeping.		Optional Terrycloth cover		Abduction Block Size 2	Size 2		Creates an abducted lying posture and prevents the legs from windsweeping.		Optional Terrycloth cover	
Abdu Block	1						엉엉	J.				
ĕ B	" F" 5 1/8" (W), 8" (D), 10 1/2" (H)	\$431		\$100		٧	四	" G" 9 1/2" (W), 11 3/4" (D), 12" (H)	\$455		\$100	
Knee Cup mall (Pair)	960	Accommodate an extended leg position and allow for asymmetrical posture		Optional Terrycloth cover		Knee Cup Large (Pair)		Accommodate an extended leg position and allow for asymmetrical posture		Optional Terrycloth cover		
Knee Small	~]	DL01	L	DU:	34	Kne	arg	-7	DL	02	DU37	
S	3" (W), 4" (D), 2" (H)	\$437		\$181			_	" J" 4" (W), 4" (D), 4" (H)	\$462		\$188	Ш
Ht. Adj. T-Roll	46	Accomodates fixed knee flexion. Height adj. on either side for height. Prevents windsweeping		Optional Terrycloth cover		Angle Adj.	Footplate		Designed to support the foot. Angle and depth adjustable. Each		Optional Terrycloth cover	
. Ac	fa	DL03	3	DU	61	lgu	00	7	DL	05	DU	67
Ħ	"H"	\$767		\$205		٩	_	"P"	\$327		\$32	
Side Lying Pad Size 2		Sits between the legs when in a side lying position to prevent knees/legs making contact in an adducted position.		Optional Terrycloth cover			ize 3		Sits between the legs when in a side lying position to prevent knees/legs making contact in an adducted position.		Optional Terrycloth cover	
de l S								DP07		DU133		
Sic	"K"	\$446		\$150		Sic		"L"	\$449		\$158	
Side Lying Strap		Attaches to two support pads (one either side of the legs) and controls the leg position.		Optional Terrycloth cover		Small Hoop	door -		Designed to create a barrier between the occupant and bed linen.			
Side		DU14	1	DU1	.43	[<u> </u>	le	DB01		DU	10
O ,	"M"	\$214		\$83		ن	<u> </u>	"N"	\$207		\$42	
<u>o</u>		Designed to cr		Ontional Te	errycloth			Additio	nal ite	ms		
Hoc		occupant and bed linen.		Optional Terrycloth cover				Full set of crib sized covers	DU06	\$332		
Large Hoop	DB03		יום	DU16			Full set of twin sized covers	DU03	\$774			
Lar	"O"		<u> </u>	\$42	10			Additional double section for DC15	DM04	\$246		
	U	\$213		342				Individual cover for DM04	DU43	\$90		
Locking Feet (set of 6)	4000	Provide a firn for the position	n aids					Additional Single Section for DC15	DM03	\$191		
		when there need for the						Individual Cover for DM03	DU40	\$63		
kin et (DL09										
				i								

Email: sales@adaptiveimports.com **Visit:** adaptiveimports.com

Phone: (877) 767-9462 **Fax:** (877) 394-3465





Page 5 of 5

USA Retail Price List And Order Form 2020

Build-your-own Dreama Work Sheet (Optional) If you find it beneficial, use the Dreama image on the left to plan and note the position of your desired components. We recommend that you sketch a stick figure of the child's position first, then write the letter or draw a picture of each component found in the component key on the right. Remember that this is a twin mattress as viewed from above.

			Α	DM08	Small positioning Pad	Each
			В	DM09	Medium positioning Pad	Each
	Po	sitioning Pads	C D	DM10	Large positioning Pad	Each
				DM11	Extra Large positioning Pad	Each
			E	DM36	Slim positioning Pad	Each
	Ab	duction Blocks	F G	DI06	Abduction Block Size 1	Each
	_			DL07	Abduction Block Size 2	Each
			H	DL03	Height adjustable T-Roll	Each
	'	(nee Support	<u> </u>	DL01	Knee Cup Small	Pair
	_		J K	DL02 DP06	Knee Cup Large Side Lying Pad Size 2	Pair
	Sid	e Lying Options	L	DP06 DP07	Side Lying Pad Size 3	Each Each
		c Lynng Options	M	DU141	Side lying strap*	Each
			N	DB03	Large hoop	Each
		Hoops	0	DB01	Small hoop	Each
		Feet	P	DL05	Locking Feet	Each
				2200	2008 . eet	Lucii
		* Require	es the use o	f 2 Position	ing Pads (NOT DM36)	
	•					
	Notes:	1				
	<u></u>					
Reset Form	Print For	m			Email Form	1

Email: sales@adaptiveimports.com **Visit:** adaptiveimports.com

Phone: (877) 767-9462 Fax: (877) 394-3465